

Project Plan Presentation Smart Benefit Recommender Engine

The Capstone Experience

Team Delta Dental Data Science

Nicole Keller Arden Knoll Nick Lenaghan Derek Nguyen

Department of Computer Science and Engineering Michigan State University

Fall 2021



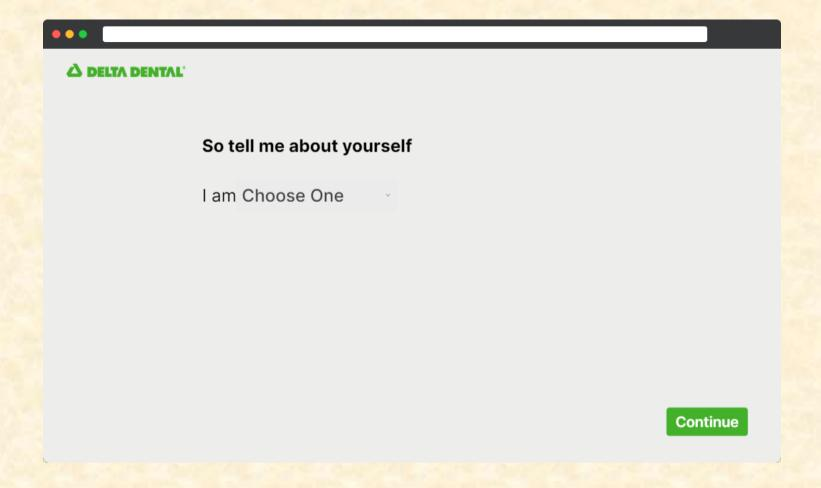
Functional Specifications

- Recommend personalized insurance plans
- Automate process of aggregating data
- For either individuals or small businesses

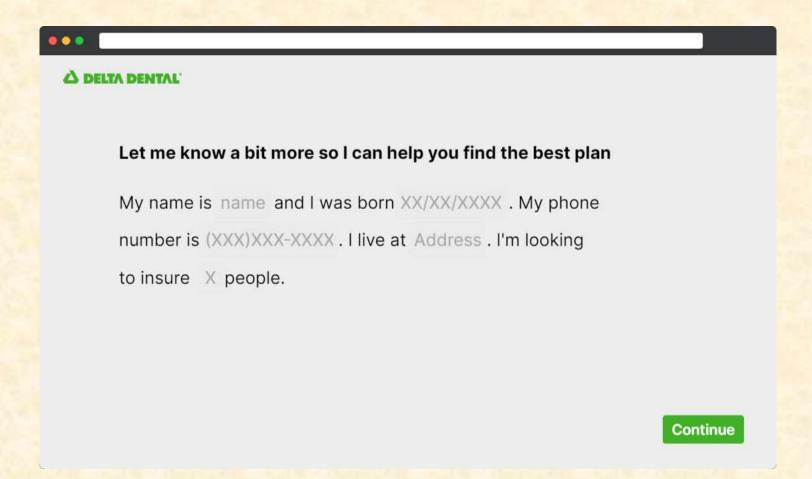
Design Specifications

- Create a simple web application that can be accessed via browser on any device
- Segment customers by having them answer a minimal number of questions
- User will fill in several blanks, and be placed into a cluster based on their attributes
 - These clusters represent the optimal dental insurance plan for the end user to choose from

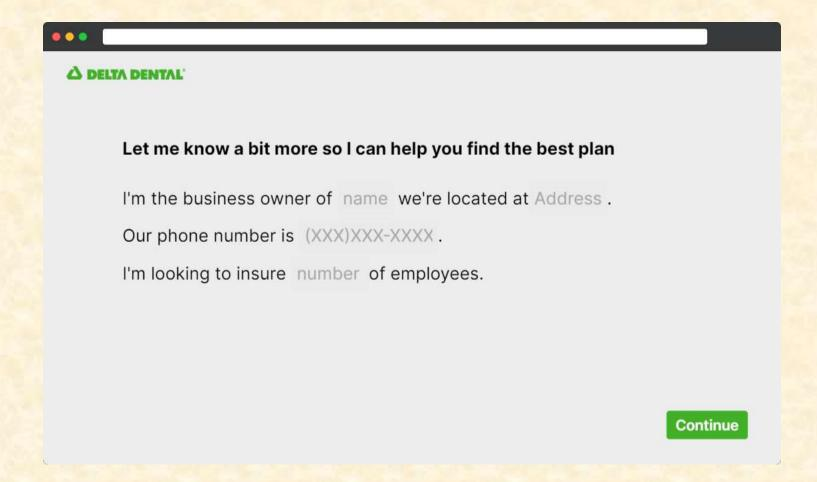
Screen Mockup: Choosing Path



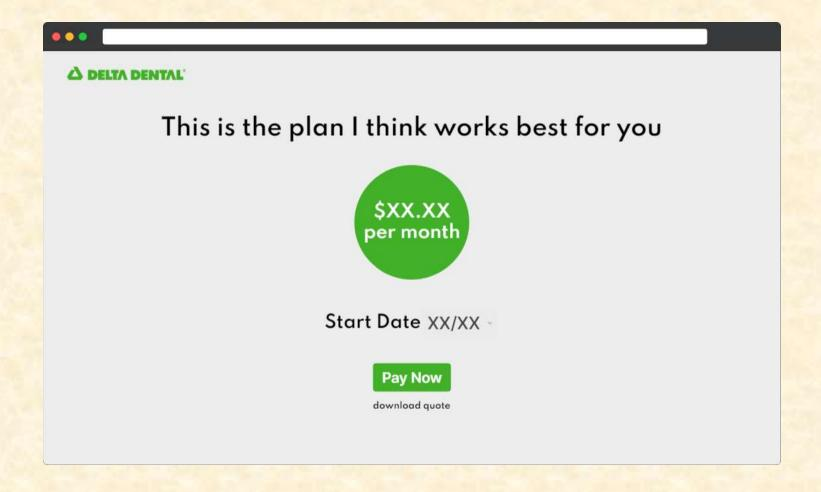
Screen Mockup: Individual



Screen Mockup: Small Business



Screen Mockup: Recommend



Screen Mockup: Mobile Web Version



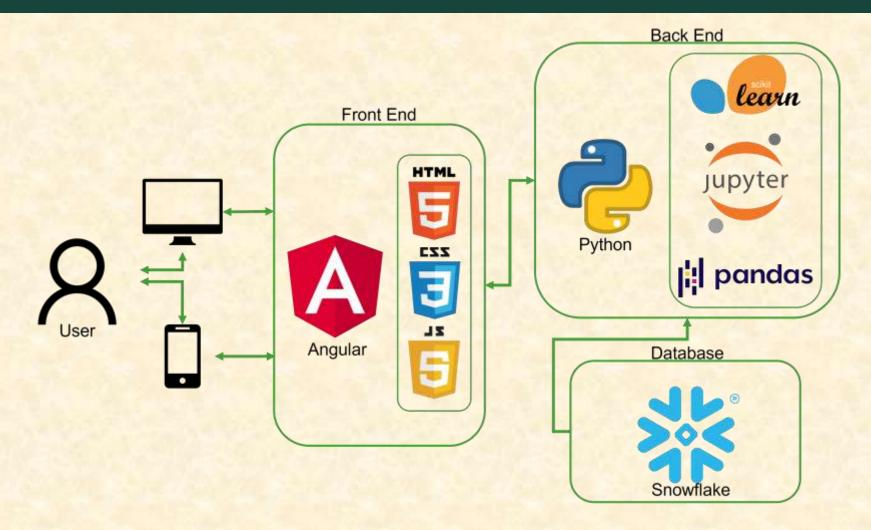
Technical Specifications

Front-End

- Collects information from user input.
- Displays a recommended benefit plan to user.
- Developed in Angular with HTML, CSS, and JavaScript.
- Back-End
 - Back-end code pulls Delta Dental Customer data from database.
 - K-means finds clusters in pre-existing customer data.
 - New user data mapped to nearest cluster/best benefit plan.



System Architecture





System Components

- Hardware Platforms
 - No specific hardware
 - Front-end runs in browser on any device.
 - Back-end runs in the cloud.
- Software Platforms / Technologies
 - Front-End
 - Angular
 - HTML/CSS/JavaScript
 - Back-End
 - Python: Jupyter Notebooks, Scikit Learn, and Pandas
 - Snowflake



Risks

- Risk 1: Data Cleaning
 - The individual dataset is extremely large dataset with few sparse columns making data cleaning less straightforward
 - Use additional factors (like column type) to determine whether to keep
- Risk 2: Data Clustering
 - The data might extremely similar and thus, there would not be many clear distinct segments to choose from.
 - During data exploration, identify and focus specifically on features that show a large distribution of data.
- Risk 3: Data Security
 - Malicious data like SQL injections entered into the data fields
 - Design architecture to minimize this risk and check input for SQL injections
- Risk 4: Accessibility
 - Making sure the website is accessible for both mobile and desktop user
 - Use website elements shared between both with a barebones version



Questions?

