MICHIGAN STATE UNIVERSITY

Project Plan Presentation GHG Scope 3 Automation

The Capstone Experience

Team Kellogg's

Lily Albitar
Randy Carnahan
Michael Dittman
Ayoung Du
Shreesha Maddur
Jacob Zawacki

Department of Computer Science and Engineering
Michigan State University

Spring 2023



Project Sponsor Overview

- One of the original plant-based food companies
- Serves both the domestic and over 180 international markets
- Nourishing communities with famous brands: Nutri-Grain[®], Frosted Flakes[®], Pop-Tarts[®], and

Rice Krispies® Treats







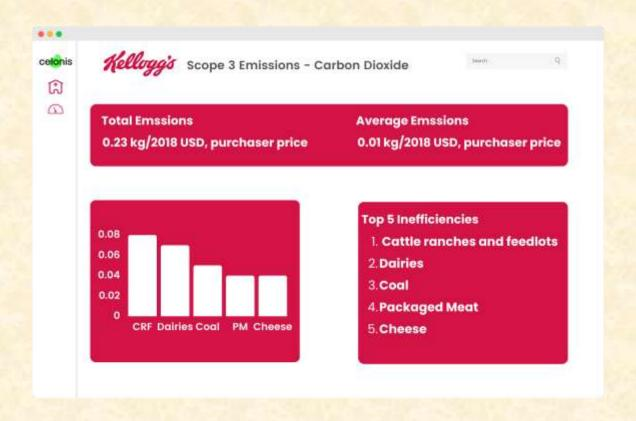
Project Functional Specifications

- Calculate the total GHG scope 3 emissions for Kellogg's products
- Automate GHG calculations
- Shows GHG emissions data in an easy to digest dashboard
- Allows users to share real-time emissions data companywide with easy-to-use automations

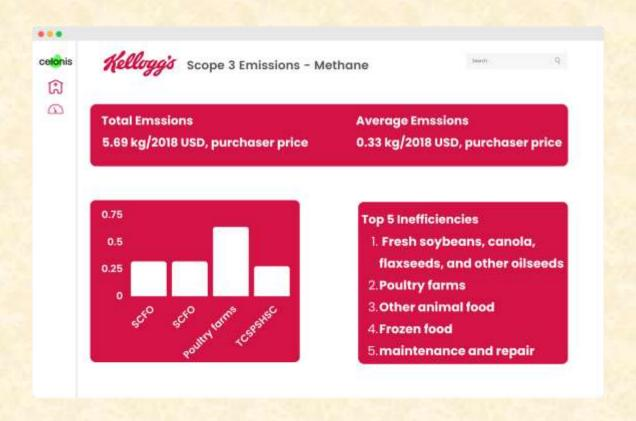
Project Design Specifications

- Present relevant GHG emission data in charts and graphs in a Celonis dashboard accessible by Kellogg's employees
- All calculations will be summarized and organized in an easy-to-read format that allows for data exploration
- Clickable components that allow the user to explore what each metric means and get a view of the underlying data

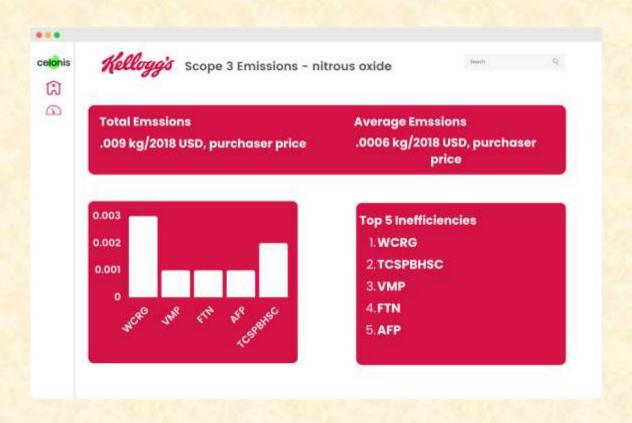
Screen Mockup: CO₂ Dashboard



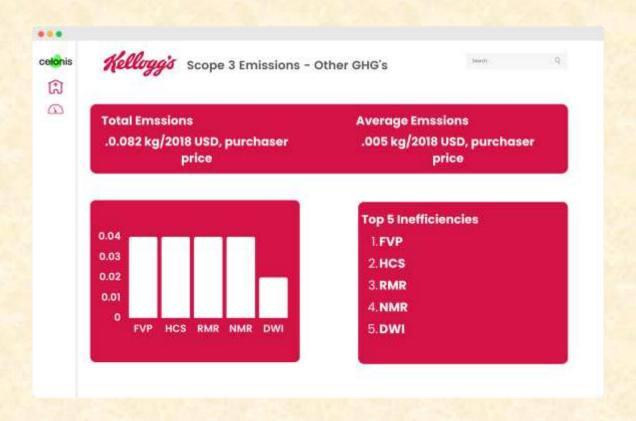
Screen Mockup: CH₄ Dashboard



Screen Mockup: N₂O Dashboard



Screen Mockup: Misc. GHG Dashboard

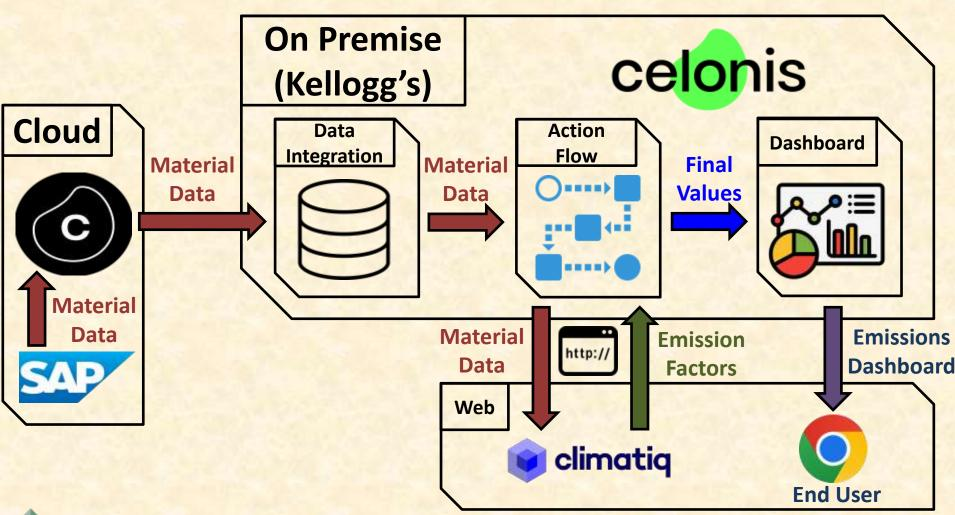


Project Technical Specifications

- Extract material records from SAP database to Celonis via Celonis extractor
- Send GET request via action flows for each unique material type to get emission factor
- Compute emission totals for each material via PQL statements
- Build analysis dashboard and generate report with emission totals
- Create automation for emissions report distribution



Project System Architecture





Project System Components

- Software Platforms / Technologies
 - SAP

Celonis

Climatiq

Project Risks

- Risk 1
 - Verifying accuracy of GHG emissions calculations
 - Run past years' SAP data through the automated dashboard and compare the results to the hand-calculated ones from previous years
- Risk 2
 - Integrating Climatiq API with Celonis
 - Explore the capabilities of the Celoxtractor and its compatibility with Climatiq API as well as working with Celonis experts
- Risk 3
 - Number of Climatiq API requests from Celonis
 - Find alternate way of pulling data from the Climatiq API
- Risk 4
 - Relating internal material names to Climatiq activity ids
 - Collaborate with ESG staff, meet with Celonis technical experts, go through Climatiq name mapping documentation



Questions?

