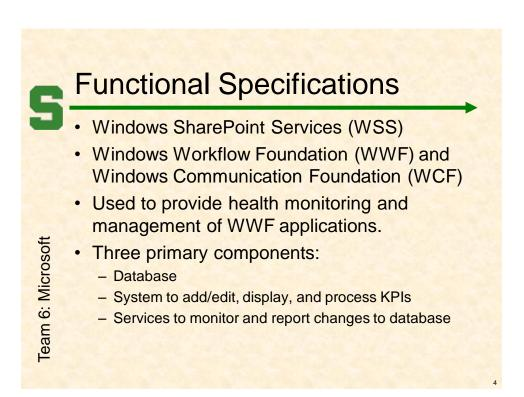
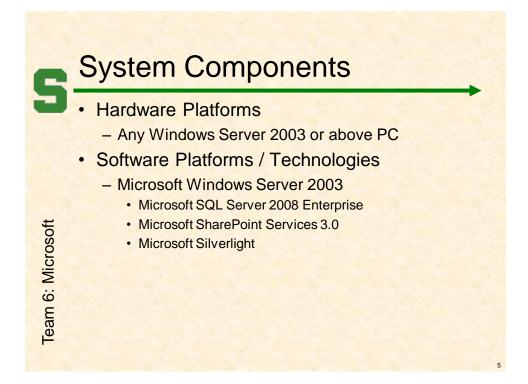
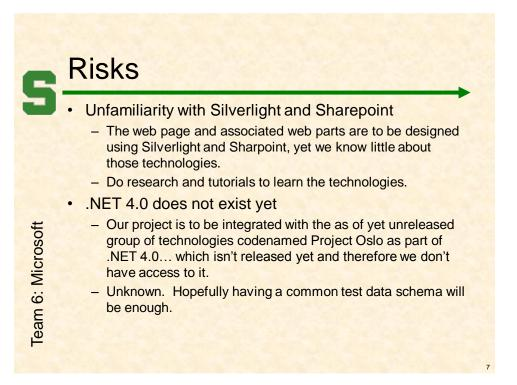


Create/Edit KPI	
create/ curt ki i	
Application:	
Metric:	
KPI Name:	
Thresholds	
Display each icon according to these rules:	
Icon Value	
when value is	
◯ when < ## and 🖌	

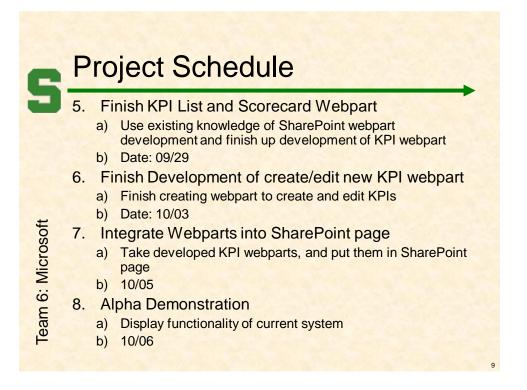


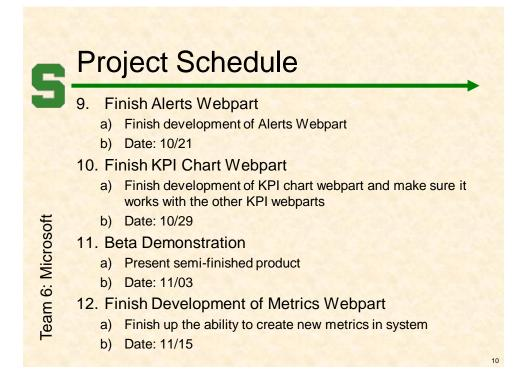


S	Architecture Illustrated
3	KPI List     Create/Edit KPI     Alert List     Create/Edit Alert     Metrics List       KPI Chart     Alert History     Alert History     Alert
rosoft	Alert Polling Service Services SharePoint Service
Team 6: Microsoft	Application Interceptors Tracking Data



C	Project Schedule	
3	<ol> <li>Become Familiar with SharePoint development         <ul> <li>a) Read tutorials, work through examples, collaborate on design ideas.</li> <li>b) Due: 09/17</li> </ul> </li> </ol>	
eam 6: Microsoft	<ul> <li>2. Figure out charting capabilities in Silverlight</li> <li>a) Look for libraries for creating charts, ask for permission for use, ask client for recommendations</li> <li>b) Date: 09/19</li> </ul>	
	<ul> <li>3. Setup SharePoint Site</li> <li>a) Integrate SharePoint services into our server and create a new SharePoint site</li> <li>b) Date: 09/22</li> </ul>	
Team	<ul> <li>4. Start Development of SharePoint Webparts</li> <li>a) Goal: Create Webpart framework for KPI chart</li> <li>b) Date: 09/22</li> </ul>	





Pro	ject Schedule
a) b) 14. Pr a) b) 15. La a) b)	nish Testing Make sure system is fully functional and remove bugs from system Date: 11/30 oject Videos Finish up project videos to present our final product Date: 12/1 est minute changes Something doesn't work? Fix it! Date: 12/4 esign Day Present our Health Monitoring Application Date: 12/5